Cutwise iOS Agent App - About

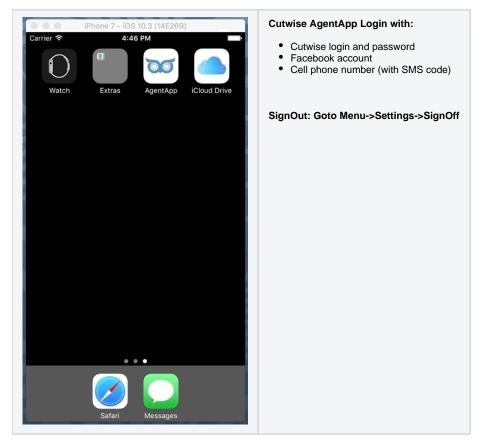
Application requires: Device iPhone 4s and higher, iOS version 8.1 and higher.

Application works with cutwise.com

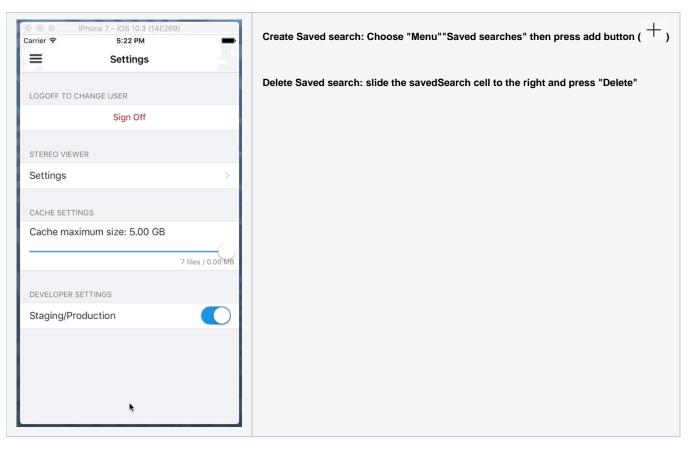
Installation: Install official TestFlight application from AppStore. Activate it with your Apple ID email. Send your Apple ID (email) to ilyin@octonus. com then you will receive invitation to install application. After You receive notification about new Cutwise Agent App install it from TestFlight application. Launch AgentApp.

Important: Always delete previous version of application before installing new one.

Sign in & Sign out



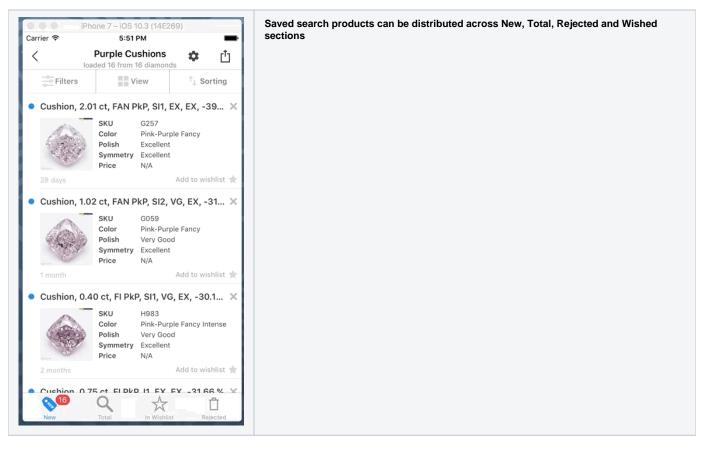
Create and delete Saved search



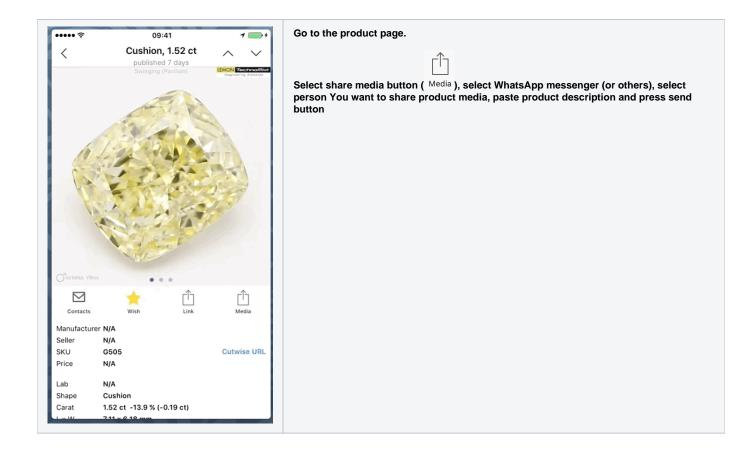
Setup product Filter by Your needs

iPhone 7 - iOS 10.3 (14E26	9)	Go to the saved search, press filter, adjust filter parameters and see results
Carrier 🗢 5:47 PM	Lot of Total: 2 NewT Total: 6	
Saved searches 54658	> TestH Total: 1 5s	
My products	> Total: C	
Recently viewed	> With F Total: 1	
Settings	> Notific Total: 1 Empty Total: 6 Empty Total: 1 Test re	

Work with product states (New, Seen, Rejected and Wished)



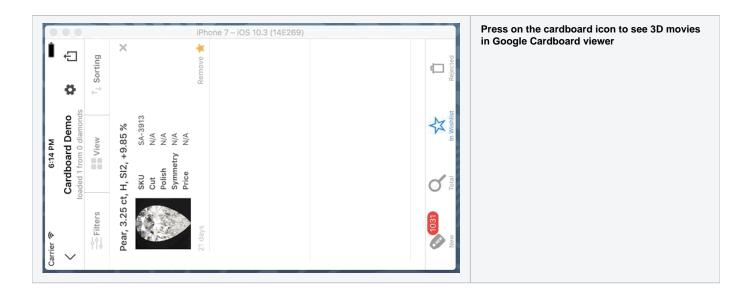
Share/Send product Movie with parameters to WhatsApp(or other places)



Compare & reorder Wished products



View products media in Cardboard Viewer



Browser: open product in Application

